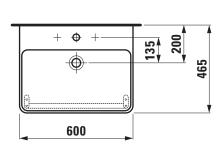
## **SET LAUFEN PRO S**

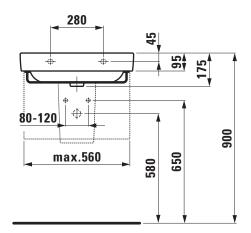
## Countertop basin 81096.3

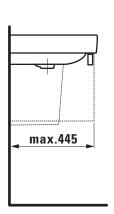


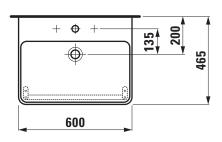
TECHNICAL DATA			
Order no.	81096.3	Accessories excl.	Siphon cover, order no. 81996.3
Certified to	EN 31		(3 tap holes not possible)
Dimensions	600 x 465 mm		Pedestal, order no. 81996.2
Inside dimensions			Towel rail, order no. 38154.3
of the basin	555 x 310 mm	Mounting acc. excl.	Mounting set M10 x 140 mm,
matching for	Vanity unit Laufen Pro S, order no. 48337.1,		order no. 89988.2
	48337.2	Colours	see colour table
Specification	Charge 104 – 1 centre tap hole	SPECIFICATION TEXT	
Special specification	Charge 108 – 3 tap holes	Countertop basin LAUFEN PRO S, sanitary ceramic	
	Charge 109 – without tap hole	EN 31, dimensions 600 x 465 mm, angular	
	Charge 136 – 3 tap holes, distance 8 inches	1 centre tap hole	
	Charge 142 - without tap hole, without overflow	Special feature: overflow channel glazed	
	and without open drain	Further options / accessories: Surface refinement LCC (only white),	
	Charge 156 – 1 centre tap hole, without overflow	3 tap holes, without tap holes, 3 tap holes distance 8 inches, without	
	and without open drain	tap holes/ overflow and open drain, 1 tap hole/without overflow and	
Weight 17,0 kg		open drain, pedestal, bathtubs, vanity unit, furniture	
		Order no. 81096.3	

## TECHNICAL DRAWINGS / S 1 : 20









<sup>\* =</sup> Effective height must be fixed according to the height of the pedestal.

