SMC TRAY

SMC DOUCHEBAK

# SMC DOUCHEBAKKEN Handleiding

In case there are some different between picture and produces, please take the products as standard or referto the sample! We will assume no responsibility for difference, pls understand without further notice.

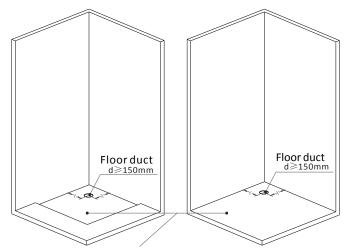
## New Sanitary Material - SMC

SMC material: Its full name is "Sheet molding compound" main material is GF special yarn, UP unsaturated polyester low profile additive and MD padding and other auxiliaries. At first used in the plane space military products, so are often called space materials

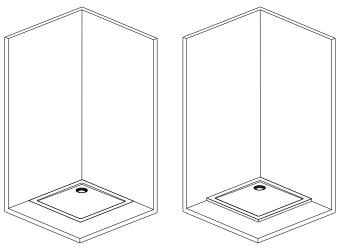
New sanitary wares materials used in the high-tech SMC material, it has easy forming process wear-resisting strong heat preservation insulate ageing resistance high temperature resistance prevent slippery not leak not bibulous easy to clean Long service life etc. To raise the overall toilet sanitary wares product class, create new wei yu high-tech products, leading the sanitary wares fashion personalized design, reveal life grade.

SMC sanitary wares with the follow advantage:

- 1. One-body shape, The grid to strengthen structure in the back .
- 2. Precision mould pressing and in high temperature high pressure into; Size ,angle ,line ,and shape can accurate performance product size and shape
- 3. Installation conveniently and light
- 4. Prodct with bright colored appearance, uniform color.
- 5. Smooth surface and good performance of maintaining temperature setting, good in strength, not easy to break and fade.
- 6. Safety performance and Insulation degree is high, anti-aging, resistance to high temperature , anti-skid and water-tight.



Make sure its smooth between bottom of tray and floor.

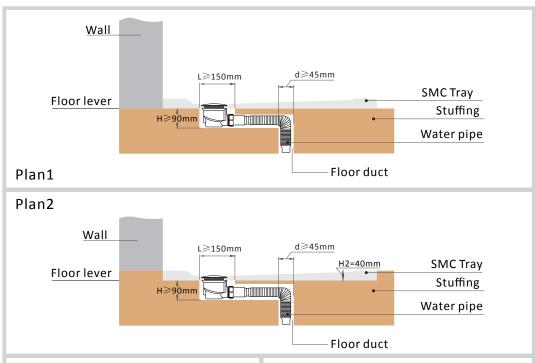


Please dont put a plastic mat on the shower tray. It will give unremovable stains...

After the tray, you can install the screen. Note:if you used the silicon, please used it 24 hours later.

# SMC DOUCHEBAK

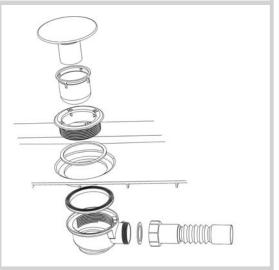
# The Structure Diagram For Siphon

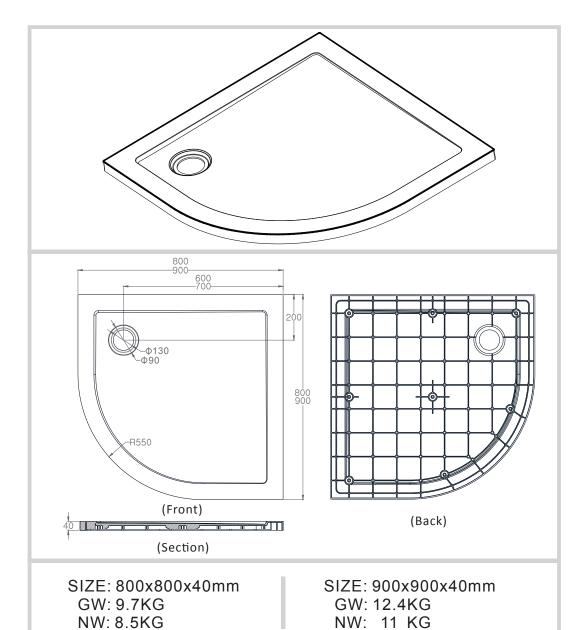


You can install SMC tray as your required ,such as plan 1 and plan 2.

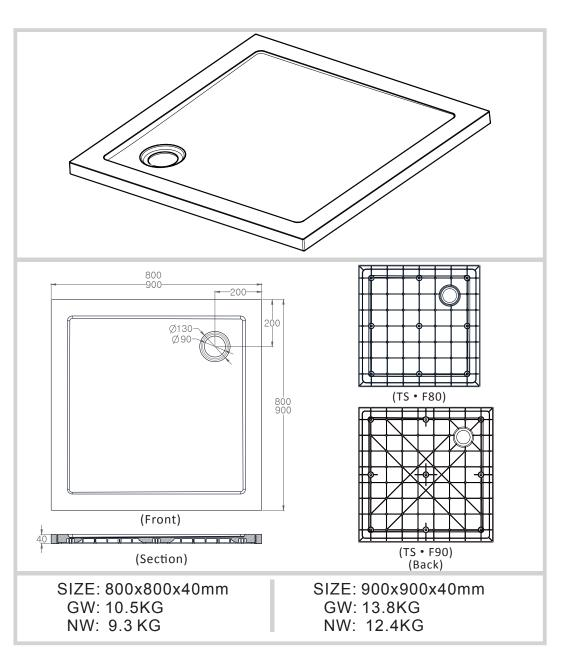
#### Attention:

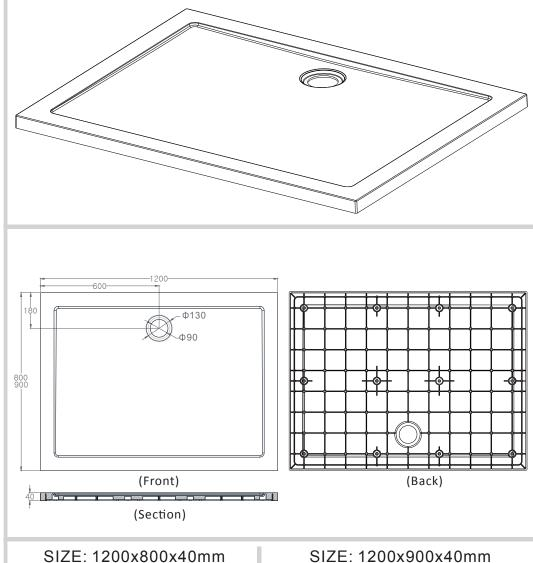
- 1.Pls keep the position of hole for siphon in advace, the SMC tray size and structure diagram for a reference.
- 2.Pls make sure its smooth between bottom of tray and floor.





## SMC DOUCHEBAK





GW: 14.5KG

NW: 13 KG

GW: 18.7KG

NW: 16.7KG