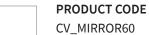
PRODUCT DATA SHEET





RANGE

MIRROR

DESCRIPTION Canvass LED Mirror 600mm

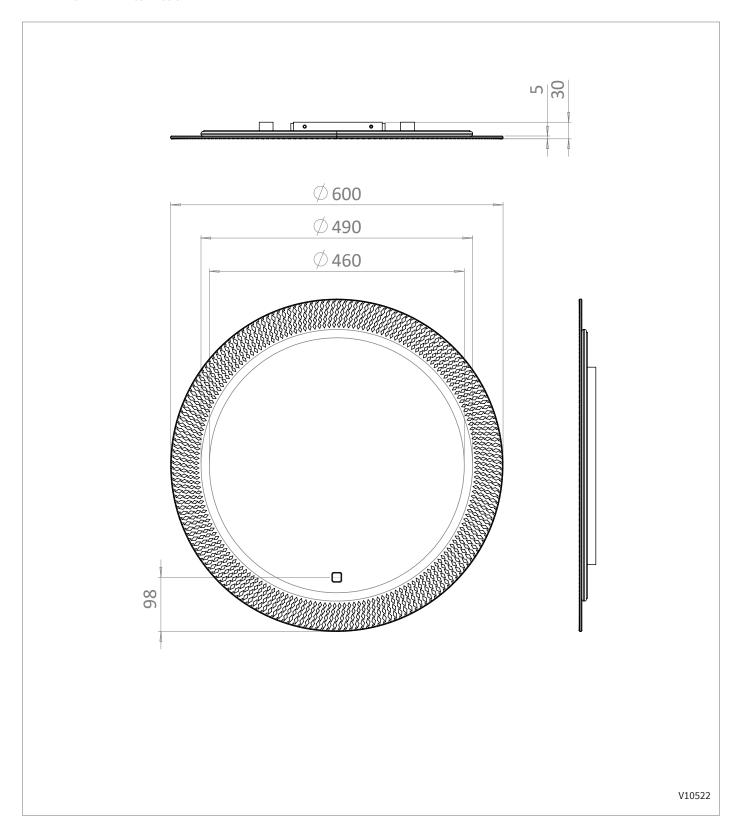
MATERIAL	Glass & Aluminium	
HANDLING/INSTALLATION	Wall Mounting	
HANGING	Portrait Only	
LED WATTAGE	9.3W	
DRIVER WATTAGE	15W	
DE-MISTER WATTAGE	10W	
	Yes	
TEMPERATURE CHANGING		
COLOUR RANGE (K)	2700 - 6400	
LUMINOUS EFFICACY (LM/W)	95	
COLOUR RENDERING INDEX (RA)	85	
ENERGY RATING	F	
SWITCH TYPE	Touch Switch	
IP RATING	44	
LIGHT TYPE	LED	
CABLE LENGTH	1050mm	
	EN60598	
STANDARDS	EN60592	
	EN62493	
DOP CLASS	01 - 2017	
WEIGHT	6kg	
WARRANTY	5 Years	

Part of the Bathroom Brands Group



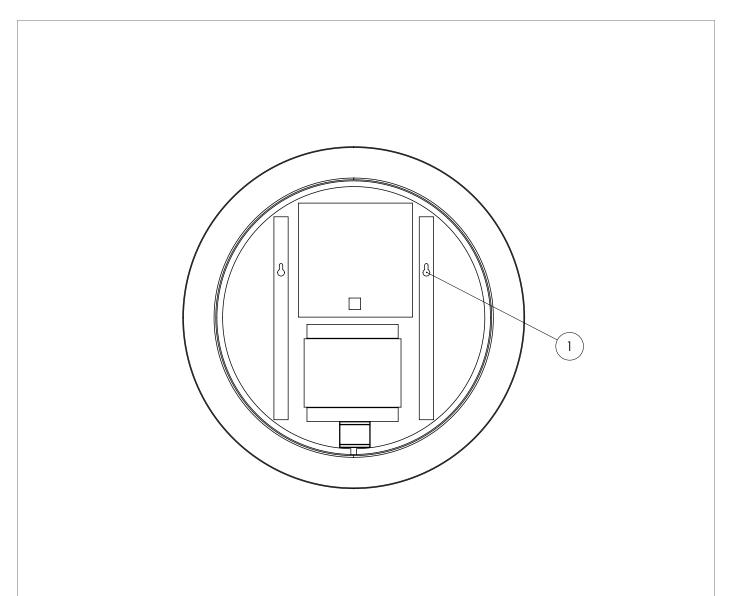
TECHNICAL DIMENSIONS

Dimensions in mm unless otherwise specified. Tolerances (per material type) apply.





SPARES DIAGRAM



NUMBER	PART CODE	DESCRIPTION
1	MIRRORFIX	Fixing Screw Pack For Keyhole Mirror Fixing

Only the parts labelled are available as spares.

V11022